### ECS7 Series Current Switch CurrentWatch Current Sensors

## **Contents**

Overview	7-14
Model Selection,	
Switches	7-15
Model Selection,	
Accessories	7-16
Wiring Diagram	7-16
Specifications	7-16
Dimensions	7-17

The CurrentWatch ECS7 Series load monitoring switches from Eaton's electrical business are designed for overload, underload or operating window applications. Upon sensing an average operating current, the ECS7 Series self-learns and establishes a limit-alarm trip point based on ± 15% of the average expected current draw. The ECS7 Series is available in solid- or split-core housing styles.


For typical applications of the Current-Watch ECS7 Series, see listing to the right.

# **Approvals**

- UL Listed
- C-UL Listed



# **Self-Calibrating AC Current Switch with Solid-State Outputs**



# **Product Features**

- Self-Powered and Self-Calibrating Reduces installation costs
- Status Monitoring, Overload and Operating Window Options Choose the operating style that matches your application
- Universal Output AC or DC compatibility with any automation system
- UL, C-UL and CE Approved Accepted worldwide

# **Typical Applications**

- Conveyors Use current overload models to detect conveyor jams caused by scenarios such as side-by-sides
- Electronic Proof of Flow More reliable than electro-mechanical pressure or flow switches, with no need for pipe or duct penetrations
- Pump Protection Provides overload (jams) and underload (suction loss) indication

# Model Selection — CurrentWatch ECS7 Series

	Power Supply	Output Type	Aperture Size	Intelligent Logic	Catalog Number
Front and Top Terminal Switches	•		•		•
Solid-Core Housing S	Self-Powered (No External Power Needed)	Normally Open	0.74 in. (19 mm)	Over/Underload, 1.5 – 150A Self-Calibrating	ECS701SC ①
				Overload Only, 1.5 – 150A Self-Calibrating	ECS700SC
				Underload Only, 1.5 – 150A Self-Calibrating	ECS702SC
Split-Core Housing			0.85 in. (21.6 mm)	Over/UnderLoad, 2.8 – 150A Self-Calibrating	ECS711SP ①
				Overload Only, 2.8 – 150A Self-Calibrating	ECS710SP
				Underload Only, 2.8 – 150A Self-Calibrating	ECS712SP

**CurrentWatch™ Current Sensors** 

**ECS7 Series Current Switches** 


- ① Output is closed when current is within ± 15% window.
- Stocked product, typical order quantities guaranteed in stock.

#### **Current Switch Operation**

Current Switch Operation				
Model	Output Diagram			
Underload Only Models	Output Tripped LOAD Setpoint Output in Normal "State			
Overload Only Models	Output Tripped  Setpoint  Output in "Normal" State			
Over/Underload Models @	Output in "Normal" State  LOAD Output Tripped Underload Setpoint Output in "Normal" State			

 $<sup>\,^{\</sup>odot}\,$  Output is closed when current is within ±15% window.

# **Accessories — CurrentWatch ECS7 Series**

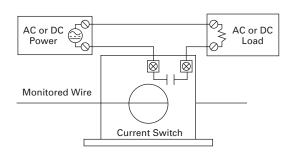


Stocked product, typical order quantities guaranteed in stock.

CurrentWatch™ Current Sensors

**ECS7 Series Current Switches** 

#### Wiring Diagram — CurrentWatch ECS7 Series



## Specifications — CurrentWatch ECS7 Series

Description	Specification		
Power Supply	Self-Powered — No Power Supply Needed		
Output	Magnetically Isolated Solid-State Switch		
Output Rating	Normally Open (N.O.) Models: 0.3A @ 135V AC/DC Not polarity sensitive		
Off-State Leakage	<10 μΑ		
Response Time	200 mS		
Setpoint Range	Solid-Core Models: 1.5 to 150A Split-Core Models: 2.8 to 150A		
Setpoint	Overload Models: +15% of load Underload Models: -15% of load Operating Window: ± 15% of setpoint		
Hysteresis	5% of setpoint		
Overload	500A @ 6 sec., 1,000A @ 1 sec.		
Isolation Voltage	UL Listed to 1,270V AC, tested to 5,000V AC		
Frequency Range	6 – 100 Hz		
Sensing Aperture	Solid-Core Models: 0.74 in. (19 mm) dia. Split-Core Models: 0.85 in. (21.6 mm) sq.		
Housing	UL94 V0 Flammability Rated		
Environmental	Operating Temperature: -58 to 122°F (-50 to 50°C) Humidity: 0 – 95% RH, Non-condensing		
Approvals	UL 508 Industrial Control Equipment (USA and Canada), CE Certified		

## **Approximate Dimensions — CurrentWatch ECS7 Series**

**Cutler-Hammer** 

