

## **Contura Accessories**

To easily integrate Contura products into your system, Carlingswitch also offers many accessories, including:

## **Contura Connectors**

Q.C. SELECTION GUIDE					
	PART NO		WIRE RANGE		
COMPANY SERIES	PLAIN BRASS	TIN PLATED BRASS	AWG	MM <sup>2</sup> (REF)	ORIEN- TATION
	02965580		12	3.0	
PACKARD 58 SERIES	02965471	12010601	(2)16-14	(2)1.0-2.0	
	02965470		16-14	1.0-2.0	В
	02965469	06288318	20-18	.58	
		12084590	12	3.0	
PACKARD METRI-PACK 630 SERIES		12052224	12	3.0	
		12015870	16-14	1.0-2.0	
		12020035	(2)22-18	(2).58	Α
	12015832	12015869	20-18	.58	
		12052222	20-22	.355	
AMP 250 SERIES FASTIN-FASTON	60253-1	60253-2	16-12	1.3-3	
			(2) 16	(2) 1.3	
	42100-1	42100-2	18-14	.8-2	В
	60295-1	60295-2	22-18	.39	

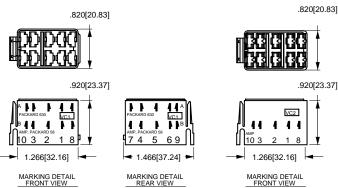




NOTE: Consult Delphi Packard and/or Amp on actual part numbers and availability.

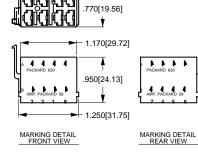
AMP is a registered trademark of AMP Inc. Harrisburg, PA

Delphi Packard is a registered trademark of Delphi-Packard Electrical Systems Warren, Ohio





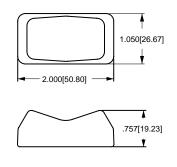




VCH CONNECTOR HOUSING

## Contura X Boot

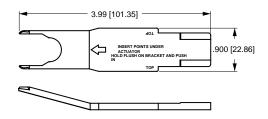
VC1 CONNECTOR HOUSING



VB1-01 CONTURA X BOOT



## Contura II, II & IV Actuator Removal Tool



VRT ACTUATOR REMOVAL TOOL (For flush bracket)



# CARLINGSWITCH

# **Contura Mounting Panels**

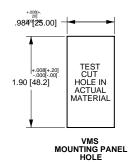
MOUNTING PANEL
For additional units, add 1.03[26.2] per unit.
For more than 2 V-Series Switches, add
middle section. Available in Panel Thicknesses
listed below. Consult factory.

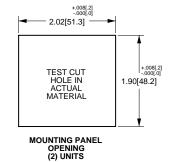
 
 MOUNTING PANEL THICKNESS

 062[1.57]
 .187[4.75]

 093[2.36]
 .250[6.35]

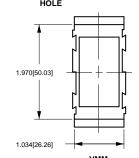
 125[3.17]
 .375[9.52]
 .062[1.57] .093[2.36] .125[3.17]

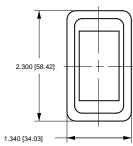






2.300[58.42] 1.187[30.14]



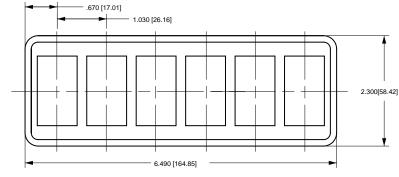


VME MOUNTING PANEL END

1.700 [43.18] 1.030 [26.16] 2.300 [58.42] 3.400 [86.36] VM3 MOUNTING PANEL

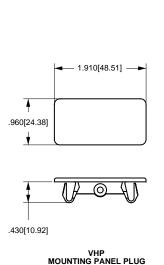
VMM MOUNTING PANEL MIDDLE

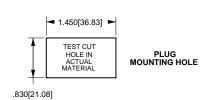
VMS MOUNTING PANEL




VM6 MOUNTING PANEL

# **Contura Hole Plug**





- 1.900 [48.26]

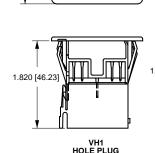


.960 [24.38]

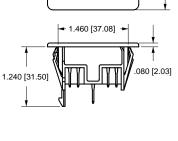


.960 [24.38]





VH1 HOLE PLUG (No wing serrations) (With VC1 connector attached)



VH2 HOLE PLUG (With wing serrations)



DETAIL VIEW VH2 HOLE PLUG (With wing serrations)