INDUSTRIAL SOLUTIONS

PRODUCTS

VALVE REGULATED LEAD ACID BATTERIES (VRLA 6V and 12V)

Panasonic's tough Valve Regulated Lead Acid rechargeable batteries are designed to provide outstanding performance in withstanding overcharge, overdischarge, and resisting vibration and shock. Compact, these batteries save installation space, while providing full and reliable power. The use of special sealing epoxies, tongue and groove case and cover construction, and longsealing paths for posts and connectors, assures that the Valve Regulated Lead Acid battery will offer exceptional leak resistance, and allows them to be used in any position.



Features:

- High quality and reliability
- Exceptional deep discharge recovery
- No corrosive gas generation
- Long service life
- Quick chargeability
- High power density
- Maintenance-free operation

Applications:

- UPS (Uninterruptible power supplies)
- Emergency lighting
- Wheelchairs
- Telecom back-up power supplies
- Lawn and garden tools
- Engine starters

Technical Data												
Model No. ¹	Nominal Voltage	Rated Capacity 20 Hours Rate (Ah)	End Use		Dime	utline ensio nch)	ons	Wt. (Approx.) (Ibs)	Terminal Types ³	Battery-Case Resin ²		
	(V)			L	w	н	Total Height			UL94HB	UL94V0	
<u>LC-R061R3P</u>	6	1.3	Main Power & Standby Power	3.82	0.95	1.97	2.17	0.66	В	0	-	
<u>LC-R121R3P</u>	12	1.3	Main Power & Standby Power	3.82	1.87	1.97	2.17	1.30	В	0		
<u>LC-R122R2P</u>	12	2.2	Main Power & Standby Power	6.97	1.34	2.36	2.60	1.76	В	0		
<u>LC-R123R4P</u>	12	3.4	Main Power & Standby Power	5.28	2.64	2.36	2.56	2.65	В	0		
LC-R063R4P	6	3.4	Main Power & Standby Power	5.28	1.34	2.36	2.60	1.37	В	0	-	

<u>LC-R064R5P</u>	6	4.5	Main Power & Standby Power	2.76	1.89	4.02	4.26	1.59	В	0		
<u>LC-R067R2P(a)</u>	6	7.2	Main Power & Standby Power	5.95	1.34	3.70	3.94	2.78	B/C	0		
<u>LC-R127R2P(a)</u>	12	7.2	Main Power & Standby Power	5.95	2.54	3.70	3.94	5.45	B/C	0		
LC-P067R2P(a)	6	7.2	Standby Power	5.95	1.34	3.70	3.94	2.87	B/C	Х		
LC-P127R2P(a)	12	7.2	Standby Power	5.95	2.54	3.70	3.94	5.51	B/C		0	
LC-P0612P(a)	6	12.0	Standby Power	5.95	1.97	3.70	3.94	4.41	B/C		0	
<u>LC-R0612P(a)</u>	6	12.0	Main Power & Standby Power	5.95	1.97	3.70	3.94	4.30	B/C	0		
<u>LC-RA1212P(a)</u>	12	12.0	Main Power & Standby Power	5.95	3.86	3.70	4.01	8.36	B/C	0		
<u>LC-PD1217P</u>	12	17.0	Main Power & Standby Power	7.13	2.99	6.57	6.57	14.34	D/G	Х	0	
<u>LC-RD1217P</u>	12	17.0	Main Power & Standby Power	7.13	2.99	6.57	6.57	14.34	D/G	0		
LC-X1220P LC-X1220AP	12	20.0	Standby Power	7.13	2.99	6.57	6.57	14.56	D/G	0	Х	
LC-X1228P LC-X1228AP	12	28.0	Standby Power	6.50	4.92	6.90	7.07	24.34	D/G	0		
LC-XC1228AP	12	28.0	Main Power	6.50	4.90	6.90	7.07	24.34	D/G	0		
<u>LC-R1233P</u>	12	33.0	Main Power & Standby Power	7.70	5.12	6.10	7.09	26.50	E	0	0	

Numbers followed by an (a): Terminal designator codes and other special codes will appear at the end of the model number.
Battery cases marked with an O are the normal product using the standard resin. Those marked with an X indicate specifications as per special order.
a

Terminal Types:

(B) Faston type 187 (indicated by model # suffix: P)

(C) Faston type 250 (indicated by model # suffix: P1)

(D) M5 bolt and nut type (indicated by model # suffix: P)(E) M6 bolt and nut type (indicated by model # suffix: P)

(G) M5 threaded post type (indicated by model # suffix: AP)

High Power Series

Features:

- These high-power trickle use batteries offer a slimmer design and energy density up to 30% higher than conventional sealed lead acid batteries.
- Ideal for use as backup batteries in UPS
- Slim design to reduce UPS volume

Applications:

- UPS
- PBX
- Back-up Equipment

High Power Series for Back-Up Power/UPS Applications (All ratings are watts/cell at a 10 minute rate)											
Model No.	Nominal Voltage (V)	10	Outline Dimensions (inch)				Wt. (Approx.)	Terminal Types ²	Battery-Case Resin ¹		
			Length	Width	Height	Total Height	(lbs)	Types -	UL94HB	UL94V-0	
<u>UP-RW1220P1</u>	12	20	5.51	1.52	3.70	4.00	2.98	С	Х	0	
<u>UP-RW1245P1</u>	12	45	5.95	2.54	3.70	4.00	5.75	С	Х	0	
1 Battery cases marked with	h an 0 are	the norm	al produ	ict usir	na the st	andard	resin Tho	se marker	with an)	(indicate specificati	ions as ner special

1. Battery cases marked with an O are the normal product using the standard resin. Those marked with an X indicate specifications as per special order.

2. Terminal: Faston type 250 (indicated by model # suffix: P1)

VALVE-REGULATED LEAD ACID BATTERIES: INDIVIDUAL DATA SHEET

LC-R064R5P

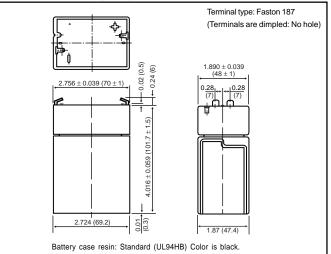


Specifications

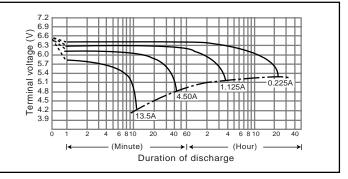
Nomina	6V			
Rated Capacit	4.5Ah			
Dimensions inch (mm)	Length	2.756 inches (70mm)		
	Width	1.890 inches (48mm)		
	Height	4.016 inches (102mm)		
	Total height	4.255 inches (108mm)		
Appro	Approx. 1.59 lbs. (720g)			
Standard Terminals and Resin	UL94HB Faston 187	LC-R064R5P		

For main and standby power supplies. Expected trickle life: 3-5 years at 25°C, Approx. 5 years at 20°C.

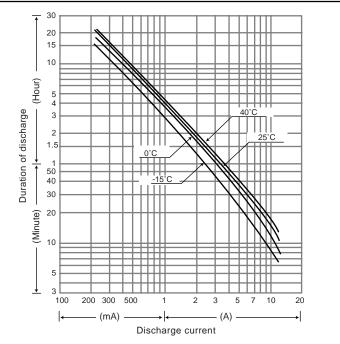
Dimensions inch (mm)



Discharge characteristics (77°F (25°C)) (Note)



Duration of discharge vs. Discharge current (Note)



Characteristics

Capaci (77°F (ty ^(note) 25°C))	20 hour rate (225mA) 10 hour rate (400mA) 5 hour rate (720mA) 1 hour rate (2800mA)	4.5Ah 4.0Ah 3.6Ah 2.8Ah				
		1.5 hour rate discharge Cut-off voltage 5.25 V	2.2A				
Internal R	lesistance	Fully charged battery (77°F (25°C))	Approx. 20mΩ				
deper of ca	erature idency pacity ur rate)	104°F (40°C) 77°F (25°C) 32°F (0°C) 5°F (-15°C)	102% 100% 85% 65%				
Self discharge (77°F (25°C))		Residual capacity after standing 3 months Residual capacity after standing 6 months Residual capacity after standing 12 months	91% 82% 64%				
Charge Method	Cycle use (Repeating use)	Initial current Control voltage	1.80 A or smaller Constant voltage; 7.25 to 7.45 V (per 6V cell 77°F (25°C))				
(Constant		Initial current	0.675 A or smaller				
Voltage)	Trickle use	Control voltage	6.8 to 6.9V (per 6V cell 77°F (25°C))				
Note) The above characteristics data are average values obtained within three							

(Note) The above characteristics data are average values obtained within three charge/discharge cycles not the minimum values.

Panasonic

VRLA BATTERIES

AUGUST 2005

This information is generally descriptive only and is not intended to make or imply any representation, guarantee or warranty with respect to any cells and batteries. Cell and battery designs/specifications are subject to modification without notice. Contact Panasonic for the latest information.

OVERVIEW



Overview

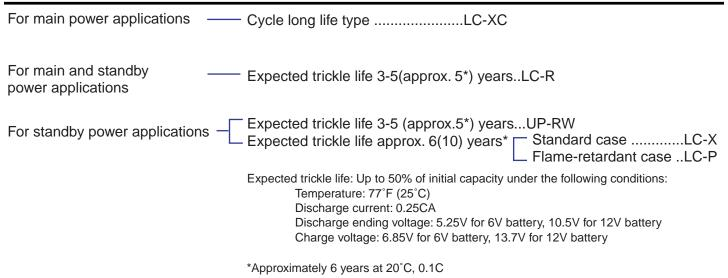
Panasonic valve-regulated lead-acid batteries (VRLA battery) have been on the market for more than 30 years. The VRLA battery is a rechargeable battery which does not require adding water.

Based on AGM (Absorbed Glass Mat) technology with calcium grids, the batteries offer excellent high rate performance characteristics and increased life expectancy.

Our cumulative technological know-how has enabled us to respond to market requirements promptly by developing batteries such as trickle/cycle long life type and improving charging capabilities to allow for quick charging in 1 to 2 hours.

The VRLA battery covers a broad range of applications including, electric tools, UPS, emergency lighting and electric wheel chairs.

Battery Types and model numbers



Panasonic

VRLA BATTERIES

AUGUST 2005

This information is generally descriptive only and is not intended to make or imply any representation, guarantee or warranty with respect to any cells and batteries. Cell and battery designs/specifications are subject to modification without notice. Contact Panasonic for the latest information.

Applications

- Stand-by/Back-up power applications
 - Communication equipment: base station, PBX, CATV, WLL, ONU, STB, etc.
 - Back-up for power failure: UPS, ECR, computer system back-up, sequencers, etc.
 - Emergency equipment: lights, fire and burglar alarms, radios, fire shutters, stop-position controls (for machines and elevators), etc.
- Main power applications
 - Communication equipment: transceivers
 - Electrically operated vehicles: picking carts, automated transports, electric wheelchairs, cleaning robots, electric automobiles, etc.

- Tools and engine starters: grass shears, hedge trimmers, cordless drills, screwdrivers, jet-skis, electric saws, etc.
- Industrial equipment/instruments and non lifecritical medical equipment*: measuring equipment, non life-critical medical equipment (electrocardio-graph), etc.
- Photography: camera strobes, VTR/VCR, movie lights, etc.
- Toys and hobby: radio-controllers, motor drives, lights, etc.
- Miscellaneous uses: integrated VTR/VCR, tape recorders, other portable equipment, etc.

*(Note) When any medical equipment incorporating a Panasonic VRLA battery is planned, please contact Panasonic.

Features

• Leak-resistant structure

A required-minimum quantity of electrolyte is impregnated into, and retained by, the positive and negative plates and the separators; therefore electrolyte does not flow freely. Also, the terminal has a sealed structure secured by long adhesiveembedded paths and by the adoption of strong epoxy adhesives which makes the battery leak-resistant. (Note) In stand-by/back-up uses, if the battery continues to be used beyond the point where discharge duration has decreased to 50% of the initial (i.e. life judgment criteria), cracking of the battery case may occur, resulting in leakage of the electrolyte.

• Long service life

Service life of our long-life series (LC-P, LC-X series) is approximately double that of the conventional LC-R series batteries (Temperature 25°C, discharge rate 0.25 CA/ 1.75V/cell, discharge frequency every 6 months, 2.30V/cell charge).

• Easy maintenance

Unlike the conventional batteries in which electrolyte can flow freely, VRLA batteries do not need specificgravity checks of the electrolyte nor do they need to have water added; This makes the battery function fully and makes maintenance easy.

• No sulfuric acid mist or gases

Unlike the conventional batteries in which electrolyte can flow freely, VRLA batteries generate no sulfuric acid mist or gases under the use condition we recommend. In uses under conditions other than recommended, however, gas and sulfuric acid mist generation may occur, therefore do not design the battery housing with a closed structure.

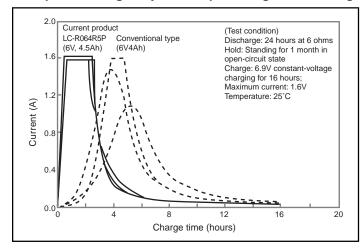
• Exceptional deep discharge recovery

As seen in the figure on the next page, our VRLA battery shows exceptional rechargeablity even after deep discharge, which is often caused by failure to turn off the equipment switch, followed by standing (approx. 1 month at room temperature is assumed).



This information is generally descriptive only and is not intended to make or imply any representation, guarantee or warranty with respect to any cells and batteries. Cell and battery designs/specifications are subject to modification without notice. Contact Panasonic for the latest information.

Example of rechargability after deep discharge and standing



Transportation

All of our lead acid batteries are unregulated by DOT for transportation by truck, rail, ocean and air transportation because they meet the requirements of 49 CFR 173.159 (d). The only transporation requirements are:

1) The battery must be securely packaged in such a way to prevent the possibility of short ciruiting.

2) The battery and the outer most packaging must be labeled "NONSPILLABLE" or "NONSPILLABLE BATTERY".

All of our lead acid batteries are unregulated for air transportation because they meet the requirements of Special Provision--"A67" as promulgated by the International Air Transportation Association (IATA) and the International Civil Aviation Organization (ICAO). They also meet the Vibration and Pressure Differential Tests of the International Maritime Dangerous Goods (IMDG) regulations.

• ISO 9001

The quality systems at our SLMB plant (China) have been recognized and registered by the Quality Assurance Corporate Registration System as conforming with ISO 9001.

ISO 14001

The Environmental Management Systems at our SLMB (China) plant has been approved with the ISO 14001.

• JIS (Japan Industrial Standards)

Our sealed lead-acid batteries comply with JIS C 8702.

UL recognition

Our VRLA batteries fall into UL1989 (Standby Batteries). UL1989 requires that the battery is free from the hazard of bursting, that is, when the battery is overcharged the vent valve opens to release internal pressure. UL-recognized types of VRLA batteries to date are listed in the following table. A number of the recognized battery types are in use for such applications as emergency lights.

• VDE and other recognition

The types of VRLA batteries which have acquired VDE (Germany) recognition are also listed.

Standard/recognition	Contents	Recognition nu	mber	Recognize	ed Models (As of:	July 28, 2004)
UL U.S. Safety standard	U.L. 1989 Standby Batteries	MH13723		LC-R061R3(a) LC-R063R4(a) LC-R064R2(a) LC-R064R5P(a) LC-R067R2(a) LC-R0612(a) LC-R121R3(a) LC-R122R2(a) LC-R123R4(a) LC-R127R2(a) LC-R1212P LC-RD1217(a) LC-LA1233(a) LC-SD122(a)	LC-SA122R3(a) LC-V067R2(a) LC-V0612(a) LC-V121R3(a) LC-V122R2(a) LC-V123R4(a) LC-V123R4(a) LC-V127R2(a) LC-V1212 LC-V1217(a) LC-V1213(a) LC-V1233(a) LC-T122(a) LC-P067R2(a) LC-P0612(a) LC-P127R2(a)	LC-X1220(a) LC-X1228(a) LC-X1242(a) LC-X1265(a) LC-XA12100(a) UP-RW1245(a) UP-RW1220(a) LC-XC1228(a) LC-XC1228(a) LC-RA064R2(a) LC-R1233(a) LC-PD1217 LC-P1228(a)
VDE German Safety Standard		G196049 G188151 G198048 G193046 G198049 B100002	G100001	LC-121R3PG LC-R127P/P1 LC-X1224APG/AP	LC-R122R2PG LC-R127R2PG/PG1 LC-X1238APG/AP LC-X1238PG/P	LC-R123R4PG LC-RA1212PG/PG1 LC-RA1212P/P1 LC-X1265PG/P

Additional configuration codes (alphabetic letters or numbers) may appear for (a) in the code numbers of UL recognized types. (Note) These standards are also valid for old model numbers.

Table of battery types which acquired local/overseas recognition

Panasonic VRLA BATTERIES AUGUST 2005 This information is generally descriptive only and is not intended to make or imply any representation, guarantee or warranty with respect to any cells and batteries. Cell and battery designs/specifications are subject to modification without notice. Contact Panasonic for the latest information.