



Home

About Us

Products

Support

News

Sitemap

Search

Products only

© Neutrik® AG All rights reserved Legal Notices





NC3MRX-B



The RX Series is the right angle version of the XX cable connector series. The successor of the RC series offers several new features which make it more reliable, easier to assemble and improves contact integrity as well cable strain relief.

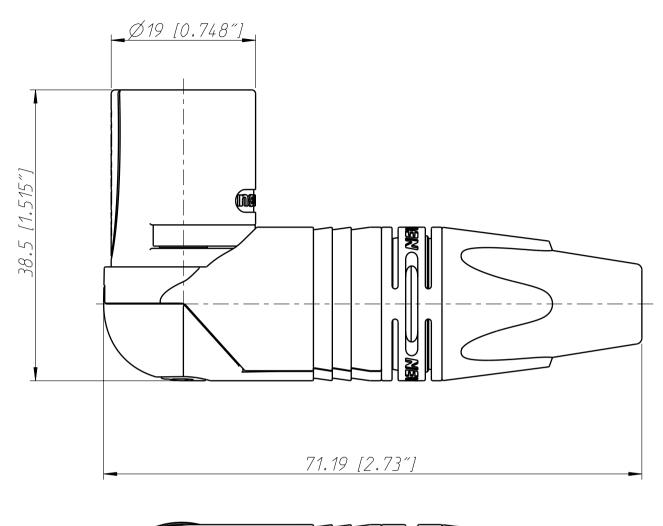
3 pole right angle male cable connector, black metal housing, gold contacts

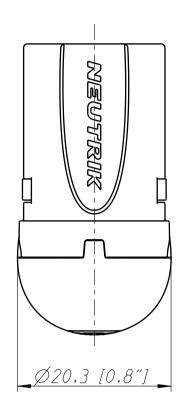
Features & Benefits

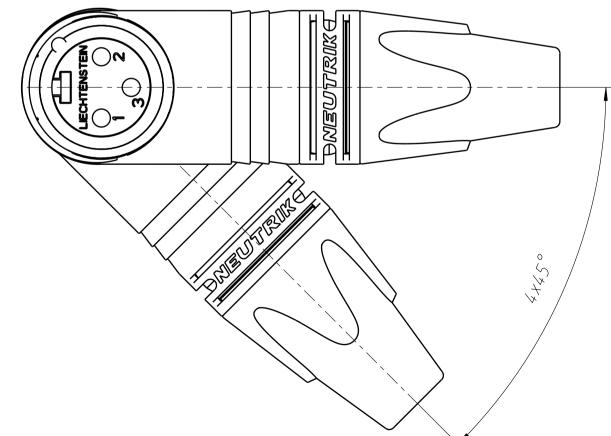
- · Extra slim right-angle connector
- 5 selectable cable outlet positions
- Male connector with improved locking recess without "window", more stringent housing increases durability
- Improved chuck type strain relief provides higher pull-out force and makes assembly easier and faster
- Boot with polyurethane gland gives high protection to cable bending stresses
- Coloured rings and boots available for coding or identification
- Sleek and ergonomic design valuable and handy









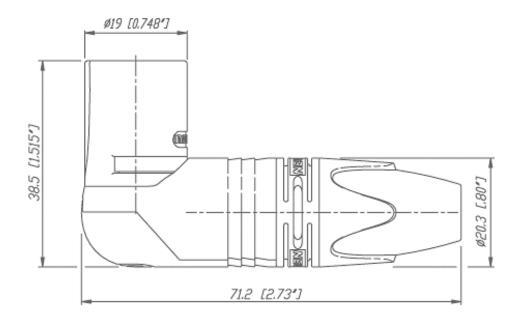


	Allgemeintoleranzen	Werkstoff	Massstab:		Datum	Name
	ISŌ 2768-m			Gezeichnet	30.03.05	jutz b
	Zeichnung urheberrechtlich		2:1	Freigegeben	-	-
	geschuetzt (DIN 34) (C)	-	(<i>A3</i>)	Geaendert	-	-
	Benennung RX-Serie			AendNr.		AendIndex
				-		-
	NC 31	Ersatz fuer:		Blatt 1 von 2 Bl.		
	NEUTRIK /	AG FL-949	94 SCHAAN	Zeichn. Nr. 57	NC 3Mi	RX



RX Series

NC3MRX-B



There are no technical infos for this product.

Product					
Connector Type	XLR				
Gender	male				
Electrical					
Capacitance between contacts	≤ 4 pF				
Contact resistance	≤ 3 mΩ				
Dielectric strength	1,5 kVdc				
Insulation resistance	$>$ 2 G Ω (initial)				
Insulation resistance	$>$ 1 G Ω (after damp heat test)				
Rated current per contact	16 A				
Rated voltage	50 V				
Mechanical					
Cable O.D.	3.5 - 8.0 mm				
Insertion force	≤ 20 N				
Withdrawal force	≤ 20 N				
Lifetime	> 1000 mating cycles				
Wire size	max. 2.5 mm ²				

Wire size	max. 14 AWG			
Wiring	Solder contacts			
Locking device	latch lock			
Material				
Boot	Polyuretan			
Bushing	Polyamide (PA 6 15% GR)			
Contact plating	0.2 µm Au hard alloy over 2 µm Ni			
Contacts	Bronze (CuSn8)			
Insert	Polyamide (PA 6.6 30 % GR)			
Locking element	Zinc diecast (ZnAl4Cu1)			
Shell	Zinc diecast (ZnAl4Cu1)			
Shell plating	Black chromium			
Strain relief	Polyacetal (POM)			
Environmental				
Flammability	UL 94 HB			
Standard compliance	IEC 61076-2-103			
Protection class	IP 40			
Solderability	Complies with IEC 68-2-20			
Temperature range	-30 °C to +80 °C			
Optical				
Mobile Cables				