# **HellermannTyton**

# TSR1FW-14

3/4" splice cover - Office White

Article Number: 250-01141

Part Number: TSR1FW-14

Type: TSR1-14

Material: PVC

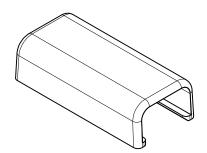


### 1. Base Data

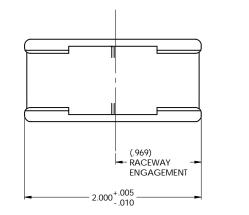
Part No.	TSR1FW-14
Туре	TSR1-14
Color	Office White
Features	HellermannTyton's low voltage TSR surface raceway
	system is a one piece latching duct designed to contain,
	route and protect wire and cable when it is not feasible
	to run it within the wall. It is manufactured from a 94 V-
	0 PVC and features a superior adh

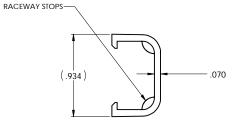
## 4. Material and Specifications

Material	Polyvinylchloride (PVC)
Material Shortcut	PVC
Logistic and Packaging	
Packaging Type	bag
Pkg. Qty.	10
Carton Qty.	1500
Minimum Order Quantity	10
UPC	08930618920









			_
PART NO. DESCRIPTION	TSRP114	POWER-RATED SYSTEM	
TSR114	TSR114	LOW VOLTAGE SYSTEM	]
COLOR:	PART NO.	DESCRIPTION	
I = IVORY			
FW = OFFICE W W = WHITF	/HITE		AND AND
(FOR OTHER CO		<	\$° /
CONTACT FAC	TORY)		14

I M I I I	HellermannTyton.	N 1. THIS PART MATES WITH (2) TSR1 OR (2) TSRP1 RACEWAYS. O T	$ \begin{array}{c c c c c c c c c c c c c c c c c c c $	P A R SEE CHART phase PRODUCTION name TSR1-14 3/4" SPLICE COVER	D compare in runtary Compare in runtary D10026107CST_01 Protoc non- D10026107CST_01 D1\CST_00261078 D1\CST_002610
F		E S	$ \begin{array}{c c} I \\ O \\ N \end{array} \begin{pmatrix} N \\ \hline G \\ ECN \neq 003264 \\ part level \end{array} \begin{array}{c} I \\ O \\ N \\ S \end{array} \begin{pmatrix} E \\ S \\ unless otherwise specified \\ unles inches \end{array} $	T material PVC	G DUSTOMER Sheet 1 of 1 number DT3026107CST

### Routing and Raceway Products

#### **TSR** — Low Voltage Surface Raceway Accessories

HellermannTyton provides a complete line of fittings to manage connectivity requirements from the telecommunications room to the work area. Each size of raceway offers numerous fittings, offered in electrical ivory, white or office white, including TIA/EIA-568-B compliant 1" bend radius accessories which help ensure consistent data transmission performance of Category 5, 5e and 6 communications systems.



	Product Sel	ection
		Pkg.
Part Number	Description	Qty.
TSR1 Fittings		
TSR1X-14	Splice Cover – 3/4"	10
TSR1X-21-1	Tee Cover - 3/4" – 1" Bend Radius	10
TSR1X-25-1	Elbow Cover – 3/4" – 1" Bend Radius	10
TSR1X-29-1	External Corner – 3/4" – 1" Bend Radius	10
TSR1X-33-1	Internal Corner – 3/4" – 1" Bend Radius	10
TSR1X-36	End Cap – 3/4"	10
TSR1X-50	Ceiling Drop – 3/4"	10
TSR2 Fittings		
TSR2X-14	Splice Cover – 1-1/4"	10
TSR2X-21-1	Tee Cover – 1-1/4" – 1" Bend Radius	10
TSR2X-25-1	Elbow Cover – 1-1/4" – 1" Bend Radius	10
TSR2X-29-1	External Corner – 1-1/4" – 1" Bend Radius	10
TSR2X-33-1	Internal Corner – 1-1/4" – 1" Bend Radius	10
TSR2X-36	End Cap – 1-1/4"	10
TSR2X-50	Ceiling Drop – 1-1/4"	10
TSR3 Fittings		
TSR3X-14	Splice Cover – 1-3/4"	10
TSR3X-21-1	Tee Cover – 1-3/4" – 1" Bend Radius	10
TSR3X-25-1	Elbow Cover – 1-3/4" – 1" Bend Radius	10
TSR3X-29-1	External Corner – 1-3/4" – 1" Bend Radius	10
TSR3X-33-1	Internal Corner – 1-3/4" – 1" Bend Radius	10
TSR3X-36	End Cap – 1-3/4"	10
TSR3X-50	Ceiling Drop – 1-3/4"	10
Reducers		
TSR1X-12	Reducer – 1-3/4" to 1-1/4" (TSR3 to TSR2)	10
TSR2X-12	Reducer – 1-3/4" to 3/4" (TSR3 to TSR1)	10
TSR3X-12	Reducer – 1-1/4" to 3/4" (TSR2 to TSR1)	10
Junction Boxes		
TSRX-JB1	Juntion Box Single Gang – 3"(W) x 4-3/4"(L) x 1-1/4"(H)	1
TSRX-JB2 *	Juntion Box Single Gang – 3"(W) x 4-3/4"(L) x 2"(H)	1
TSRX-JBD	Juntion Box Dual Gang – 4.91"(W) x 4.83"(L) x 1-1/2"(H)	1
Replace "X" in the	e part number with the following letters for desired color:	

Replace "X" in the part number with the following letters for desired color: X = I (ivory), FW (office white), W (white)



\*Recommend using the TSRX-JB2 for voice and data applications

#### **Junction Boxes**

Offered in a dual or single gang format, HellermannTyton's low voltage junction boxes are versatile enough for any network cabling application. Available in varying depths, these boxes are all equipped with concentric knockouts on all four sides for every TSR size of raceway which eliminates routing and installation inconvenience. All three styles of junction boxes come with adhesive strips on the back of the base and also #6 screws to secure the box to the base. See page 62 for knockout sizes and locations.